#### UNITED STATES SECURITIES AND EXCHANGE COMMISSION

WASHINGTON, D.C. 20549

Form	6-K	

REPORT OF FOREIGN PRIVATE ISSUER PURSUANT TO RULE 13a-16 OR 15d-16 OF THE SECURITIES EXCHANGE ACT OF 1934

For the month of November 2024

Commission File Number 1-14840

### **AMDOCS LIMITED**

Hirzel House, Smith Street,
St. Peter Port, Island of Guernsey, GY1 2NG
Amdocs, Inc.
425 Maryville Centre Drive, Suite 200, Saint Louis, Missouri 63141
(Address of principal executive offices)

Indicate by check mark whether the registrant files or will file annual reports under cover of Form 20-F or Form 40-F:

FORM 20-F ⊠ FORM 40-F □

On November 12, 2024 Amdocs Limited ("Amdocs") issued a press release announcing financial results for the quarter ended September 30, 2024. A copy of the press release and the accompanying presentation are furnished as Exhibits 99.1 and 99.2 to this Report of Foreign Private Issuer on Form 6-K

The information in this Form 6-K (including Exhibits 99.1 and 99.2) shall not be deemed "filed" for purposes of Section 18 of the Securities Exchange Act of 1934 (the "Exchange Act") or otherwise subject to the liabilities of that section, nor shall it be deemed incorporated by reference in any filing under the Securities Act of 1933 or the Exchange Act.

#### EXHIBIT INDEX

XHIBIT DESCRIPTION

99.1 <u>Amdocs Limited Press Release Announcing Q4 Earnings, dated November 12, 2024</u>

99.2 <u>Fiscal Q4 2024 Earnings Presentation</u>

#### SIGNATURES

Pursuant to the requirements of the Securities Exchange Act of 1934, the registrant has duly caused this report to be signed on its behalf by the undersigned, thereunto duly authorized.

AMDOCS LIMITED

By: /s/ Matthew E. Smith

Matthew E. Smith
Secretary and Authorized Signatory

Date: November 12, 2024



#### Amdocs Limited Reports Fourth Quarter Fiscal 2024 Results & Full Year Fiscal 2024 Results

 $Record\ Fiscal\ 2024\ Revenue\ of\ \$5.00\ Billion,\ up\ 2.4\%\ YoY\ as\ Reported\ and\ 2.7\%\ YoY\ in\ Constant\ Currency^{(1)}$ Successfully Achieved Accelerated Profitability Improvement Targets

#### Initiates Fiscal 2025 Outlook:

Sharpening Focus on Strategic Priorities while Phasing Out Certain Non-Core, Low Margin Business Activities As a Result of which Expects Fiscal 2025 Revenue Outlook of (10.9)%-(7.7)% YoY as Reported and 1%-4.5% YoY in Pro Forma<sup>(2)</sup> Constant Currency<sup>(1)</sup>
Targeting Double-Digit Total Shareholder Returns<sup>(3)(4)</sup>, Supported by Enhanced Profitability Improvement
Board Approves 10% Increase of Quarterly Cash Dividend<sup>(4)</sup>

#### Full Year Fiscal 2024 Highlights

(All comparisons are against the prior year)

- Record revenue of \$5,005 million, up 2.4% as reported and up 2.7% in constant currency(1), including record revenue of \$3,326 million in North America, record revenue of \$726 million in Europe and record revenue of \$953 million in Rest of World
- Record managed services revenue of \$2,905 million, equivalent to approximately 58% of total revenue
- GAAP diluted EPS of \$4.25, down 5.3%, including a restructuring charge of 98 cents per share, without which GAAP diluted EPS was
- Non-GAAP diluted EPS of \$6.44, up 9.0%
- Free cash flow of \$619 million, comprised of cash flow from operations of \$724 million, less \$105 million in net capital expenditures and other(5), and including \$75 million of restructuring payments not assumed in full year free cash flow guidance of \$700 million
- Revenue on a constant currency basis assumes exchange rates in the current period were unchanged from the prior period
   For comparison purposes, pro forma adjusts fiscal 2024 revenue by approximately \$600 million to reflect the end of certain low margin, non-core business activities; these activities substantially already ceased in the first quarter of fiscal 2025 and are not included in the full year fiscal 2025
- Expected total shareholder return assumes midpoint of fiscal year 2025 non-GAAP EPS growth outlook, plus dividend yield Subject to shareholder approval at January 2025 annual meeting
- Please refer to the Selected Financial Metrics tables below (figures may not sum because of rounding)

- Repurchased \$563 million of ordinary shares during the fiscal year
- Twelve-month backlog of \$4.06 billion; adjusting comparable periods for the phase out of certain business activities, twelve-month backlog was up 2.5%<sup>(2)</sup> as compared to last year's fourth fiscal quarter, and up approximately \$30 million<sup>(2)</sup> sequentially

#### Fourth Quarter Fiscal 2024 Highlights

(All comparisons are against the prior year)

- Record revenue of \$1,264 million, up 1.7% as reported and up 2.1% in constant currency<sup>(1)</sup>; revenue was slightly above the midpoint of the \$1,240-\$1,280 million guidance range, adjusting for a positive impact from foreign currency movements of approximately \$3 million compared to our guidance assumptions
- GAAP diluted EPS of \$0.76, including a restructuring charge of 0.64 cents per share, without which GAAP diluted EPS would have been at the higher end of the guidance range of \$1.34-\$1.42
- Non-GAAP diluted EPS of \$1.70, at the midpoint of the guidance range of \$1.67-\$1.73
- GAAP operating income of \$113 million, including a restructuring charge of \$83 million; GAAP operating margin of 8.9%, down 230 basis points as compared to last year's fourth fiscal quarter and down 520 basis points sequentially
- Non-GAAP operating income of \$236 million; non-GAAP operating margin of 18.7%, up 90 basis points as compared to last year's fourth fiscal quarter and up 10 basis points sequentially, reflecting a continued focus on operational excellence
- The Board of Directors (the "Board") approved a 10% increase in the Company's quarterly cash dividend payment from \$0.479 per share to \$0.527 per share, anticipated to be first paid in April 2025, subject to shareholder approval at the January 2025 annual meeting

JERSEY CITY, NJ – November 12, 2024 – Amdocs Limited (NASDAQ: DOX), a leading provider of software and services to communications and media companies, today reported operating results for the three months ended September 30, 2024.

"Fiscal 2024 was another important year in our journey as we continued to serve many of the world's largest communication service providers with the innovation they need to accelerate their journey to the cloud, enhance customer experience, monetize next generation networks, and to digitalize and automate their mission critical operations. We delivered strong double-digit growth in cloud, achieved a record year in managed services, and accelerated our profitability, all within the backdrop of a challenging industry demand environment. The year closed with strong sales momentum which included a significant award to deploy our next-gen monetization platform for a major US customer, and new cloud migration deals with Vodafone Italy and NTT Infranet in Japan. Additionally, we have continued to enhance our generative AI platform, amAIz, with new capabilities that leverage NVIDIA AI to deliver immersive customer experiences with real-time interaction and visualization," said Shuky Sheffer, president and chief executive officer of Amdoes Management Limited.

"Consistent with our full year guidance, we delivered accelerated profitability improvement in fiscal 2024 as we focused on operational excellence and the benefits of automation and artificial intelligence to drive internal efficiency. We continue to invest in our strategic priorities, while at the same time optimizing the portfolio of products, services, and business activities. Thus, in fiscal 2025, we are phasing out several low-margin, non-core business activities that are becoming commoditized and hold little potential for long-term value addition or profitability enhancement. We believe these actions will reinforce our level of business visibility, including a higher share of revenue from long-term managed services engagements. This move is also expected to sharpen our focus on higher-margin strategic priorities like cloud, monetization platforms and Gen AI where we are well placed to lead the communications industry through our commitment to innovation," said Tamar Rapaport-Dagim, chief financial officer & chief operating officer of Amdocs Management Limited.

Sheffer concluded, "We enter fiscal 2025 as an industry leader with a unique competitive position, strong 12-month backlog visibility, and a high win rate. Moreover, we believe Amdocs is well positioned to monetize a healthy pipeline of market opportunities while navigating a continuously challenging demand environment. Adjusting for the phase out of several low-margin, non-core business activities, we expect pro forma<sup>(2)</sup> revenue growth of between 1% to 4.5% in constant currency<sup>(1)</sup> in fiscal 2025, as well as another year of double-digit growth in cloud. We also anticipate significantly higher operating profitability and robust earnings to cash conversion, underpinning the delivery of double-digit expected total shareholder returns<sup>(3)</sup> for the fifth consecutive year, including our dividend yield."

#### Revenue

(All comparisons are against the prior year period)

	In millions								
	Three	months ended		onths ended					
	Septen	nber 30, 2024	September 30, 2024						
		Previous		Previous					
	Actual	Guidance	Actual	Guidance					
Revenue	\$1,264	\$1,240-\$1,280	\$5,005	_					
Revenue Growth, as reported	1.7%	_	2.4%	1.9%-2.7%					
Revenue Growth, constant currency (1)	2.1%	_	2.7%	2.3%-3.1%					

- Revenue for the fourth fiscal quarter of 2024 was slightly above the midpoint of Amdocs' guidance, adjusting for positive impact from
  foreign currency movements of approximately \$3 million relative to our guidance assumptions and relative to the third quarter of fiscal
  2024
- Revenue for the full year fiscal 2024 includes an unfavorable impact from foreign currency movements of approximately 0.3% year-overyear

#### Net Income and Earnings Per Share

•	In th Three mon Septeml	ths ended		data onths ended ober 30.
	2024	2023	2024	2023
GAAP Measures				
Net Income	\$ 87,176	\$102,666	\$496,321	\$542,962
Net Income attributable to Amdocs Limited	\$ 86,441	\$102,011	\$493,197	\$540,709
Diluted earnings per share	\$ 0.76	\$ 0.86	\$ 4.25	\$ 4.49
Non-GAAP Measures				
Non-GAAP Net Income	\$195,668	\$169,009	\$750,928	\$714,454
Non-GAAP Net Income attributable to Amdocs Limited	\$194,933	\$168,354	\$747,804	\$712,201
Non-GAAP Diluted earnings per share	\$ 1.70	\$ 1.42	\$ 6.44	\$ 5.91

Non-GAAP net income excludes amortization of purchased intangible assets and other acquisition-related costs, changes in certain
acquisition related liabilities measured at fair value, equity-based compensation expenses, restructuring charges, and other, net of related
tax effects. For further details of the reconciliation of selected financial metrics from GAAP to Non-GAAP, please refer to the tables
below.

#### **Capital Allocation**

- Quarterly Cash Dividend Program: On November 12, 2024, the Board approved the Company's next quarterly cash dividend payment of \$0.479 per share, and set December 31, 2024 as the record date for determining the shareholders entitled to receive the dividend, which will be payable on January 31, 2025
- The Board also approved a 10% increase in the Company's quarterly cash dividend payment to \$0.527 per share, which is anticipated to be
  first paid in April 2025, provided that the increase is approved by shareholders at the January 2025 annual general meeting of shareholders
- Share Repurchase Activity: Repurchased \$120 million of ordinary shares during the fourth quarter of fiscal 2024

#### Twelve-month Backlog

Twelve-month backlog was \$4.06 billion at the end of the fourth quarter of fiscal 2024. On a pro forma<sup>(2)</sup> basis, adjusting the comparable period for the phase out of certain business activities, twelve-month backlog was up approximately 2.5% as compared to last year's fourth fiscal quarter. Twelve-month backlog includes anticipated revenue related to contracts, estimated revenue from managed services contracts, letters of intent, maintenance and estimated on-going support activities.

#### First Quarter Fiscal 2025 Outlook

	In millions, except per share data
	Q1 - 2025
Revenue	\$1,095-\$1,135
GAAP Diluted earnings per share	\$1.20-\$1.29
Non-GAAP Diluted earnings per share	\$1.61-\$1.67

- First quarter revenue guidance assumes favorable \$2 million sequential impact from foreign currency fluctuations as compared to the fourth quarter of fiscal 2024
- First quarter non-GAAP diluted EPS guidance excludes primarily equity-based compensation expense of approximately \$0.20-\$0.22 per share, amortization of purchased intangible assets and other acquisition-related costs of approximately \$0.11 per share, changes in certain acquisitions related liabilities measured at fair value, and other, net of related tax effects
- GAAP diluted EPS guidance does not include the impact of future restructuring charges

#### Full Year Fiscal 2025 Outlook

	FY 2025, year-over-year growth Guidance
Revenue growth, as reported	(10.9)%-(7.7)%
6 , 1	( ) ( )
Revenue growth, pro forma(2) constant currency(1)	1%-4.5%
GAAP diluted EPS growth	25.0%-33.0%
Non-GAAP diluted EPS growth	6.5%-10.5%

Free cash flow(5)  $\frac{\text{FY 2025, in millions}}{\text{Guidance}}$  \$ 710-\$730

- Revenue growth on a pro forma<sup>(2)</sup>, constant currency<sup>(1)</sup> basis adjusts fiscal 2024 revenue by approximately \$600 million to reflect the end
  of several low-margin, non-core business activities, including certain low-margin software and hardware partner activities, Vubiquity's
  transactional video on demand business and non-core subscription services; these activities substantially already ceased in the first quarter
  of fiscal 2025 and are not included in the full year fiscal 2025 revenue outlook
- Full year fiscal 2025 revenue guidance incorporates an expected favorable impact from foreign currency fluctuations of approximately 0.2% year-over-year, and includes some inorganic contribution
- Non-GAAP diluted earnings per share growth excludes primarily equity-based compensation expense of approximately \$0.86-\$0.94 per share, amortization of purchased intangible assets and other acquisition-related costs of approximately \$0.43 per share, changes in certain acquisitions related liabilities measured at fair value, and other, net of related tax effects
- GAAP diluted EPS guidance does not include the impact of future restructuring charges
- Non-GAAP operating margin is anticipated to be within a range of 21.1% to 21.7% for the full year fiscal 2025
- Non-GAAP operating margin is comprised of GAAP operating margin, excluding amortization on purchased intangible assets and other, equity-based compensation expense, restructuring charges, and changes in certain acquisitions related liabilities measured at fair value
- Non-GAAP effective tax rate is anticipated to be within a range of 15% to 17% for the full year fiscal 2025
- Free cash flow<sup>(5)</sup> is comprised of cash flow from operations, less net capital expenditures and other, and excludes payments related to restructuring charges

The forward looking statements regarding our first fiscal quarter 2025 and full year fiscal 2025 guidance take into consideration the Company's current expectations regarding macro and industry specific risks and various uncertainties and certain assumptions that we will discuss on our earnings conference call. However, we note that market dynamics continue to shift rapidly and we cannot predict all possible outcomes, including those resulting from certain geopolitical events, the current inflationary environment, global or regional events, and the prevailing level of macro-economic, business and operational uncertainty, which have created, and continue to create, a significant amount of uncertainty, or from current and potential customer consolidation or their other strategic corporate activities.

#### Conference Call and Earnings Webcast Presentation Details

Amdocs will host a conference call and earnings webcast presentation on November 12, 2024 at 5:00 p.m. Eastern Time to discuss the Company's fourth quarter of fiscal 2024 results.

To participate in the call, please register <u>here</u> to receive the dial-in numbers and unique access PIN. The conference call and webcast will also be carried live on the Internet and may be accessed via the Amdocs website at https://investors.amdocs.com. Presentation slides will be available shortly before the webcast

#### Non-GAAP Financial Measures

This release includes non-GAAP diluted earnings per share and other non-GAAP financial measures, including free cash flow, revenue on a constant currency<sup>(1)</sup> basis, non-GAAP cost of revenue, non-GAAP research and development, non-GAAP selling, general and administrative, non-GAAP operating income, non-GAAP operating margin, non-GAAP interest and other expenses, net, non-GAAP income taxes, non-GAAP effective tax rate, non-GAAP net income, non-GAAP net income attributable to Amdocs Limited and non-GAAP diluted earnings per share growth. These other non-GAAP measures exclude the following items:

- · amortization of purchased intangible assets and other acquisition-related costs;
- changes in certain acquisition-related liabilities measured at fair value;
- · restructuring and unusual charges or benefits;
- equity-based compensation expense;

- · other; and
- tax effects related to the above.

Free cash flow equals cash generated by operating activities less net capital expenditures and other. These non-GAAP financial measures are not in accordance with, or an alternative for, generally accepted accounting principles and may be different from non-GAAP financial measures used by other companies. In addition, these non-GAAP financial measures are not based on any comprehensive set of accounting rules or principles. Amdoes believes that non-GAAP financial measures have limitations in that they do not reflect all of the amounts associated with Amdoes' results of operations as determined in accordance with GAAP and that these measures should only be used to evaluate Amdoes' results of operations in conjunction with the corresponding GAAP measures.

Amdocs believes that the presentation of non-GAAP diluted earnings per share and other financial measures, including free cash flow(5), revenue on a constant currency(1) basis, non-GAAP cost of revenue, non-GAAP research and development, non-GAAP selling, general and administrative, non-GAAP operating income, non-GAAP operating margin, non-GAAP interest and other expenses, net, non-GAAP income taxes, non-GAAP effective tax rate, non-GAAP net income, non-GAAP net income attributable to Amdocs Limited and non-GAAP diluted earnings per share growth when shown in conjunction with the corresponding GAAP measures, provides useful information to investors and management regarding financial and business trends relating to its financial condition and results of operations, as well as the net amount of cash generated by its business operations after taking into account capital spending required to maintain or expand the business.

For its internal budgeting process and in monitoring the results of the business, Amdocs' management uses financial statements that do not include amortization of purchased intangible assets and other acquisition-related costs, changes in certain acquisition-related liabilities measured at fair value, restructuring and unusual charges or benefits, equity-based compensation expense, other and related tax effects. Amdocs' management also uses the foregoing non-GAAP financial measures, in addition to the corresponding GAAP

measures, in reviewing the financial results of Amdocs. In addition, Amdocs believes that significant groups of investors exclude these items in reviewing its results and those of its competitors, because the amounts of the items between companies can vary greatly depending on the assumptions used by an individual company in determining the amounts of the items.

Amdoos further believes that, where the adjustments used in calculating non-GAAP diluted earnings per share are based on specific, identified amounts that impact different line items in the Consolidated Statements of Income (including cost of revenue, research and development, selling, general and administrative, operating income, interest and other expenses, net, income taxes and net income), it is useful to investors to understand how these specific line items in the Consolidated Statements of Income are affected by these adjustments. Please refer to the Reconciliation of Selected Financial Metrics from GAAP to Non-GAAP tables below.

#### **Supporting Resources**

- Keep up with Amdocs news by visiting the Company's <u>website</u>
- Subscribe to Amdocs' <u>RSS Feed</u> and follow us on <u>Twitter</u>, <u>Facebook</u>, <u>LinkedIn</u> and <u>YouTube</u>

#### **About Amdocs**

Amdocs helps those who build the future to make it amazing. With our market-leading portfolio of software products and services, we unlock our customers' innovative potential, empowering them to provide next-generation communication and media experiences for both the individual end user and large enterprise customers. Our employees around the globe are here to accelerate service providers' migration to the cloud, enable them to differentiate in the 5G era, and digitalize and automate their operations. Listed on the NASDAQ Global Select Market, Amdocs had revenue of \$5.00 billion in fiscal 2024.

For more information, visit Amdocs at www.amdocs.com.

This press release includes information that constitutes forward-looking statements made pursuant to the safe harbor provision of the Private Securities Litigation Reform Act of 1995, including statements about Amdocs' growth and business results in future quarters and years. Although we believe the expectations reflected in such forward-looking statements are based upon reasonable assumptions, we can give no assurance that our expectations will be obtained or that any deviations will not be material. Such statements involve risks and uncertainties that may cause future results to differ from those anticipated. These risks include, but are not limited to, the effects of general macroeconomic conditions, prevailing level of macroeconomic, business and operational uncertainty, including as a result of goopolitical events or other regional events, as well as the current inflationary environment, and the effects of these conditions on the Company's customers' businesses and levels of business activity, including the effect of the current economic uncertainty and industry pressure on the spending decisions of the Company's customers. Amdocs' ability to grow in the business markets that it serves, Amdocs' ability to successfully integrate acquired businesses, adverse effects of market competition, rapid technological shifts that may render the Company's products and services obsolete, potential loss of a major customer, our ability to develop long-term relationships with our customers, our ability to successfully and effectively implement artificial intelligence and Generative AI in the Company's offerings and operations, and risks associated with operating businesses in the international market. Amdocs may elect to update these forward-looking statements at some point in the future; however, Amdocs specifically disclaims any obligation to do so. These and other risks are discussed at greater length in Amdocs' filings with the Securities and Exchange Commission, including in our Annual Report on Form 20-F for the fis

#### Contact:

Matthew Smith Head of Investor Relations Amdocs 314-212-8328

E-mail: dox\_info@amdocs.com

#### AMDOCS LIMITED

### Consolidated Statements of Income (In thousands, except per share data)

	Three mor Septem 2024			ar ended aber 30, 2023
Revenue	\$1,263,882	\$1,242,564	\$5,004,989	\$4,887,550
Operating expenses:				
Cost of revenue	824,888	803,600	3,249,598	3,159,941
Research and development	90,069	97,693	360,798	374,855
Selling, general and administrative	138,705	140,380	572,845	570,707
Amortization of purchased intangible assets and other	14,333	15,601	62,052	57,156
Restructuring charges	83,213	46,365	131,088	70,901
	1,151,208	1,103,639	4,376,381	4,233,560
Operating income	112,674	138,925	628,608	653,990
Interest and other expense, net	(9,237)	(5,307)	(37,537)	(17,629)
Income before income taxes	103,437	133,618	591,071	636,361
Income taxes	16,261	30,952	94,750	93,399
Net income	\$ 87,176	\$ 102,666	\$ 496,321	\$ 542,962
Net income attributable to noncontrolling interests	735	655	3,124	2,253
Net income attributable to Amdocs Limited	\$ 86,441	\$ 102,011	\$ 493,197	\$ 540,709
Basic earnings per share attributable to Amdocs Limited	\$ 0.76	\$ 0.86	\$ 4.27	\$ 4.52
Diluted earnings per share attributable to Amdocs Limited	\$ 0.76	\$ 0.86	\$ 4.25	\$ 4.49
Basic weighted average number of shares outstanding	113,745	118,076	115,489	119,687
Diluted weighted average number of shares outstanding	114,378	118,884	116,145	120,519
Cash dividends declared per share	\$ 0.479	\$ 0.435	\$ 1.872	\$ 1.700

#### AMDOCS LIMITED Selected Financial Metrics (In thousands, except per share data)

		nths ended iber 30,		ear ended nber 30,
	2024	2023	2024	2023
Revenue	\$1,263,882	\$1,242,564	\$5,004,989	\$4,887,550
Non-GAAP operating income	236,223	221,105	923,288	868,602
Non-GAAP net income	195,668	169,009	750,928	714,454
Non-GAAP net income attributable to Amdocs Limited	194,933	168,354	747,804	712,201
Non-GAAP diluted earnings per share	\$ 1.70	\$ 1.42	\$ 6.44	\$ 5.91
Diluted weighted average number of shares outstanding	114 378	118 884	116.145	120 519

#### Free Cash Flows (In thousands)

	Three mon Septem		Fiscal year Septem	
	2024	2023	2024	2023
Net Cash Provided by Operating Activities	\$217,922	\$272,371	\$ 724,428	\$ 822,630
Purchases of property and equipment, net (a)	(25,812)	(26,557)	(105,495)	(124,362)
Free Cash Flow	\$192,110	\$245,814	\$ 618,933	\$ 698,268

<sup>(</sup>a) The amounts under "Purchase of property and equipment, net" include immaterial proceeds from sale of property and equipment for the fiscal years ended September 30, 2024 and 2023, respectively.

# AMDOCS LIMITED Reconciliation of Selected Financial Metrics from GAAP to Non-GAAP (In thousands)

	Three Months Ended September 30, 2024											
	GAAP	Amortization of purchased intangible assets and other	Equity based compensation expense	Restructuring charges	Other	Tax effect	Non-GAAP					
Operating expenses:	£ 024.000	en en	6 (12.202)	6		e e	0.011.605					
Cost of revenue	\$ 824,888	s —	\$ (13,283)	s —	s —	s —	\$ 811,605					
Research and development	90,069		(2,355)				87,714					
Selling, general and administrative	138,705		(10,365)				128,340					
Amortization of purchased intangible assets and												
other	14,333	(14,333)					_					
Restructuring charges	83,213			(83,213)			_					
Total operating expenses	1,151,208	(14,333)	(26,003)	(83,213)			1,027,659					
Operating income	112,674	14,333	26,003	83,213			236,223					
Interest and other expense, net	(9,237)				2,549		(6,688)					
Income taxes	16,261					17,606	33,867					
Net income	87,176	14,333	26,003	83,213	2,549	(17,606)	195,668					
Net income attributable to noncontrolling interests	735						735					
Net income attributable to Amdocs Limited	\$ 86,441	\$ 14,333	\$ 26,003	\$ 83,213	\$2,549	\$(17,606)	\$ 194,933					

	Three Months Ended September 30, 2023																																												
	GAAP	Amortization of purchased intangible assets and other		Amortization of purchased intangible Equity ba assets and compensa		Equity based compensation expense		compensation		compensation		compensation		compensation		compensation		compensation		compensation		compensation		Equity bases compensatio		compensation		certain acquisitio related liabilities Equity based measures ompensation at fair		certain acquisitions related liabilities measured at fair		certain acquisitions related liabilities measured at fair		acquisitions related liabilities measured at fair		certain acquisitions related liabilities measured at fair		certain acquisitions related liabilities d measured n at fair			structuring charges	Other	Tax effect	N	ion-GAAP
Operating expenses:																																													
Cost of revenue	\$ 803,600	\$	_	\$	(12,401)	\$	4,579	\$	_	\$—	s —	\$	795,778																																
Research and development	97,693				(2,285)								95,408																																
Selling, general and administrative	140,380				(10,107)								130,273																																
Amortization of purchased intangible																																													
assets and other	15,601		(15,601)										_																																
Restructuring charges	46,365								(46,365)																																				
Total operating expenses	1,103,639		(15,601)		(24,793)		4,579		(46,365)			J	1,021,459																																
Operating income	138,925		15,601		24,793		(4,579)		46,365				221,105																																
Interest and other expense, net	(5,307)									398			(4,909)																																
Income taxes	30,952										16,235		47,187																																
Net income	102,666		15,601		24,793		(4,579)		46,365	398	(16,235)		169,009																																
Net income attributable to noncontrolling interests	655												655																																
Net income attributable to Amdocs Limited	\$ 102,011	\$	15,601	\$	24,793	\$	(4,579)	\$	46,365	\$398	\$(16,235)	\$	168,354																																

# AMDOCS LIMITED Reconciliation of Selected Financial Metrics from GAAP to Non-GAAP (In thousands)

	Fiscal year ended September 30, 2024											
	GAAP	of ii	nortization purchased ntangible ssets and other		quity based impensation expense	ac li n	hanges in certain quisitions related abilities neasured at fair value		structuring charges	Other	Tax effect	Non-GAAP
Operating expenses:												
Cost of revenue	\$3,249,598	\$	_	\$	(53,409)	\$	3,000	\$	_	\$ —	s —	\$3,199,189
Research and development	360,798				(8,644)							352,154
Selling, general and administrative	572,845				(42,487)							530,358
Amortization of purchased intangible assets												
and other	62,052		(62,052)									_
Restructuring charges	131,088								(131,088)			_
Total operating expenses	4,376,381		(62,052)		(104,540)		3,000		(131,088)			4,081,701
Operating income	628,608		62,052		104,540		(3,000)		131,088		· <u> </u>	923,288
Interest and other expense, net	(37,537)									8,087		(29,450)
Income taxes	94,750										48,160	142,910
Net income	496,321		62,052		104,540		(3,000)		131,088	8,087	(48,160)	750,928
Net income attributable to noncontrolling											· <u> </u>	
interests	3,124											3,124
Net income attributable to Amdocs Limited	\$ 493,197	\$	62,052	\$	104,540	\$	(3,000)	\$	131,088	\$8,087	\$(48,160)	\$ 747,804

	Fiscal year ended September 30, 2023											
	GAAP	of i	nortization purchased ntangible ssets and other	cor	uity based npensation expense	ace li	hanges in certain quisitions related abilities neasured at fair value		structuring charges	Other	Tax effect	Non-GAAP
Operating expenses:												
Cost of revenue	\$3,159,941	\$	_	\$	(42,969)	\$	3,143	\$	_	\$—	s —	\$3,120,115
Research and development	374,855				(7,509)							367,346
Selling, general and administrative	570,707				(39,220)							531,487
Amortization of purchased intangible assets and												
other	57,156		(57,156)									_
Restructuring charges	70,901								(70,901)			
Total operating expenses	4,233,560		(57,156)		(89,698)		3,143		(70,901)			4,018,948
Operating income	653,990		57,156		89,698		(3,143)		70,901			868,602
Interest and other expense, net	(17,629)									906		(16,723)
Income taxes	93,399										44,026	137,425
Net income	542,962		57,156		89,698		(3,143)		70,901	906	(44,026)	714,454
Net income attributable to noncontrolling interests	2,253											2,253
Net income attributable to Amdocs Limited	\$ 540,709	\$	57,156	\$	89,698	\$	(3,143)	\$	70,901	\$906	\$(44,026)	\$ 712,201

#### AMDOCS LIMITED Condensed Consolidated Balance Sheets (In thousands)

		As of	
	September 30, 2024	September 30, 2023	
ASSETS			
Current assets:			
Cash and cash equivalents	\$ 346,085	\$ 520,080	
Short-term interest-bearing investments	168,242	222,451	
Accounts receivable, net, including unbilled	1,028,357	944,477	
Prepaid expenses and other current assets	228,498	224,622	
Total current assets	1,771,182	1,911,630	
Property and equipment, net	755,601	790,923	
Lease assets	149,254	160,938	
Goodwill and other intangible assets, net	3,005,637	2,930,580	
Other noncurrent assets	704,468	631,582	
Total assets	\$ 6,386,142	\$ 6,425,653	
LIABILITIES AND SHAREHOLDERS' EQUITY			
Current liabilities			
Accounts payable, accruals and other	\$ 1,315,679	\$ 1,142,781	
Lease liabilities	39,983	39,960	
Deferred revenue	115,247	170,634	
Total current liabilities	1,470,909	1,353,375	
Lease liabilities	103,462	121,654	
Long-term debt, net of unamortized debt issuance costs	646,291	645,696	
Other noncurrent liabilities	666,303	737,996	
Total Amdocs Limited Shareholders' equity	3,456,976	3,523,759	
Noncontrolling interests	42,201	43,173	
Total equity	3,499,177	3,566,932	
Total liabilities and equity	\$ 6,386,142	\$ 6,425,653	

#### AMDOCS LIMITED Consolidated Statements of Cash Flows (In thousands)

	Fiscal year ended September 30,	
	2024	2023
Cash Flow from Operating Activities:	0.406.221	0.542.062
Net income	\$ 496,321	\$ 542,962
Reconciliation of net income to net cash provided by operating activities:	100.000	
Depreciation, amortization and impairment	193,066	195,701
Amortization of debt issuance cost	596	579
Equity-based compensation expense	104,540	89,698
Deferred income taxes	(45,673)	(60,212)
Loss from short-term interest-bearing investments	5,576	2,762
Net changes in operating assets and liabilities, net of amounts acquired:	(101.110)	
Accounts receivable, net	(104,413)	3,457
Prepaid expenses and other current assets	(8,478)	7,891
Other noncurrent assets	(2,250)	(1,532)
Lease assets and liabilities, net	(6,485)	(4,144)
Accounts payable, accrued expenses and accrued personnel	216,324	158,876
Deferred revenue	(60,332)	(157,829)
Income taxes payable, net	(47,241)	(11,596)
Other noncurrent liabilities	(17,123)	56,017
Net cash provided by operating activities	724,428	822,630
Cash Flow from Investing Activities:		
Purchase of property and equipment, net(a)	(105,495)	(124,362)
Proceeds from sale of short-term interest-bearing investments	68,659	25,984
Purchase of short-term interest-bearing investments	(9,061)	_
Net cash paid for business and intangible assets acquisitions	(86,824)	(121,818)
Other	5,315	(4,301)
Net cash used in investing activities	(127,406)	(224,497)
Cash Flow from Financing Activities:		
Repurchase of shares	(563,121)	(489,524)
Proceeds from employee stock option exercises	26,949	48,681
Payments of dividends	(211,967)	(199,460)
Distribution to noncontrolling interests	(4,096)	(1,589)
Payment of contingent consideration from a business acquisition	(18,782)	(9,538)
Net cash used in financing activities	(771,017)	(651,430)
Net decrease in cash and cash equivalents	(173,995)	(53,297)
Cash and cash equivalents at beginning of year	520,080	573,377
Cash and cash equivalents at end of year	\$ 346,085	\$ 520,080

#### AMDOCS LIMITED Supplementary Information (In millions)

	Three months ended				
	September 30, 2024	June 30, 2024	March 31, 2024	December 31, 2023	September 30, 2023
North America	\$ 835.8	\$ 828.8	\$ 823.2	\$ 838.1	\$ 834.4
Europe	184.1	175.9	184.8	181.4	175.5
Rest of the World	244.0	245.3	237.8	225.7	232.6
Total Revenue	\$ 1,263.9	\$1,250.1	\$1,245.8	\$ 1,245.2	\$ 1,242.6
	Three months ended				
		1	hree months e	nded	
	September 30, 2024	June 30, 2024	March 31, 2024	December 31, 2023	September 30, 2023
Managed Services Revenue		June 30,	March 31,	December 31,	
Managed Services Revenue	2024	June 30, 2024	March 31, 2024	December 31, 2023	2023
Managed Services Revenue	2024	June 30, 2024	March 31, 2024 \$ 720.3	December 31, 2023	2023

<sup>(\*)</sup> Excluding the phase out of certain business activities in the fourth fiscal quarter of 2024 only



### **Disclaimer**

The information contained herein in this presentation or delivered or to be delivered to you during this presentation does not constitute an offer, expressed or implied, or a recommendation to do any transaction in Amdocs Limited securities or in any securities of its affiliates or subsidiaries.

This presentation and the comments made by members of Amdocs management in conjunction with it can be found on the Investor Relations section of our website, and, as always, a copy of today's prepared remarks will also be posted immediately following the conclusion of this call. This presentation includes information that constitutes forward-looking statements about provision of the Private Securities Litigation Reform Act of 1995, including statements about Amdocs' growth and business results in future quarters and years. Although we believe the expectations reflected in such forward-looking statements are based upon reasonable assumptions, we can give no assurance that our expectations will be obtained or that any deviations will not be material. Such statements involve risks and uncertainties that may cause future results to differ from those anticipated. These risks include, but are not limited to, the effects of general macroeconomic conditions, prevailing level of macroeconomic, business and operational uncertainty, including as a result of geopolitical events or other regional events, as well as the current inflationary environment, and the effects of these conditions on the Company's customers' businesses and levels of business activity, including the effect of the current economic uncertainty and industry pressure on the spending decisions of the Company's customers' ability to grow in the business markets that it serves, Amdocs' ability to successfully integrate acquired businesses, adverse effects of market competition, rapid technological shifts that may render the Company's products and services obsolete, potential loss of a major customer, our ability to successfully and effectively implement artificial intelligence and Generative AI in the Company's offerings and operations, and risks associated with operating businesses in the international market. Amdocs may elect to update these forward-looking statements at some point in the future; however, Amdocs specifically disclaims any obligation to do

This presentation includes non-GAAP financial measures, including non-GAAP operating margin, free cash flow, revenue on a constant currency basis, non-GAAP net income, non-GAAP net income attributable to Amdocs Limited, and non-GAAP earnings per share. Free cash flow equals cash generated by operating activities less net capital expenditures and other. While in prior years Amdocs used normalized free cash flow, a measure of our operating performance, is further adjusted to exclude net capital expenditures related to the new campus development, payments for non-recurring and unusual charges (such as capital gains tax to be paid in relation to the divestiture of OpenMarket), and payments of acquisition related liabilities, Amdocs is no longer reporting normalized free cash flow. Normalized free cash flow is not comparable to free cash flow. These non-GAAP financial measures are not in accordance with, or an alternative for, generally accepted accounting principles and may be different from non-GAAP financial measures used by other companies. In addition, these non-GAAP financial measures are not based on any comprehensive set of accounting rules or principles. Amdocs believes that non-GAAP financial measures have limitations in that they do not reflect all of the amounts associated with Amdocs' results of operations as determined in accordance with GAAP and that these measures should only be used to evaluate Amdocs' results of operations in conjunction with the corresponding GAAP measures. Please refer to the appendix for a reconciliation of these metrics to the most comparable GAAP provision.

This presentation also includes pro forma metrics which exclude the financial impact of OpenMarket (divested on December 31, 2020) from fiscal year 2021. Please also review the information contained in Amdocs' press release dated November 12, 2024 with respect to earnings for fiscal Q4 2024. The press release contains additional information regarding Amdocs' outlook for fiscal year 2025 and certain non-GAAP metrics and their reconciliations.





# Today's speakers

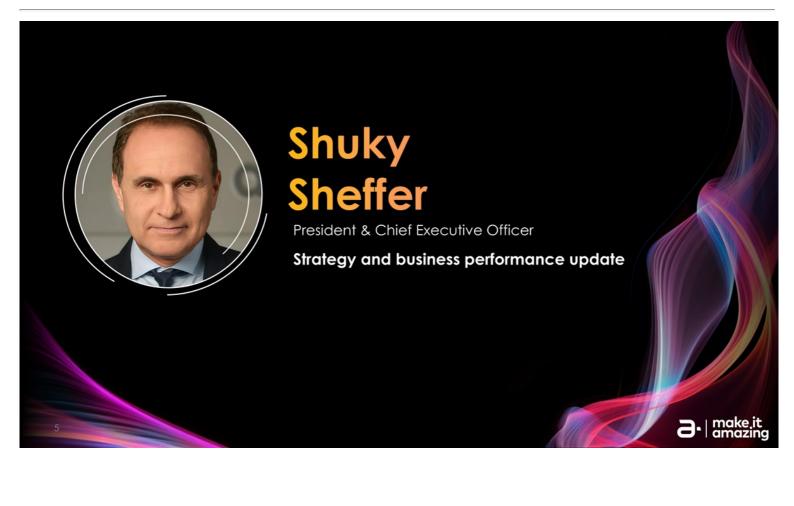


Shuky Sheffer
President & Chief Executive Officer



Tamar Rapaport-Dagim
Chief Financial Officer & Chief Operating Officer





### Fiscal 2024, Another Important Year For Amdocs

Thanks to our amazing people for delivering value with innovative products & services





# FY24: Record Annual Revenue, Continued Profitable Growth & Margin Improvement



\$5,005m

Up 2.7% YoY(1)

Record total revenue Cloud ~25% of revenue, growing double-digits



18.4%

+60bps YoY

Improved profitability as operational efficiencies benefits realized



\$6.44

Up 9.0% YoY (2)

In line with mid-point of updated FY24 outlook



12-month backlog

\$4.06B

Up 2.5% YoY(3)

On a pro-forma basis, as we reinforce our business visibility and focus

### Delivered 4th year of double-digit total shareholder return

- 1. Constant currency. Assumes exchange rates in the current period were unchanged from the prior period
- 2. Non-GAAP. See reconciliation tables in appendix
- 3. Pro forma excludes the financial impact resulting from the phase out of certain business activities in the current fiscal year period and comparable fiscal year period

Information Security Level 0 - Public. © 2024 - Proprietary & Confidential Information of Amdo



## **Q4 Key Highlights**



New pillar, part of Multiyear digital transformation program





Maintained high managed services renewal rate Tier 1 operator Southeast Asia Telia









\* referenced last quarter as a leading global operator



### Strategic Growth Framework

Designed to provide the market-leading innovation our customers need



Accelerate the journey to the cloud



Digitally transform the customer experience for consumer and B2B



Monetize the future market potential of next-generation networks



Deliver dynamic connected experiences by streamlining and automating complex network ecosystems



Simplify and accelerate the adoption of Generative Al



### Progress in Strategic Domains - Cloud



Cloud

Accelerate the journey to the cloud

Strong partnerships







#### Selected projects

#### Business value



Business platform modernization and cloud migration under 5-year agreement

Faster, high-quality, and next-generation services and customer experience, enhance operational efficiency, and reduce costs



Modernize and migrate core systems to the cloud under business transformation and managed services agreement

Enable greater cost control, increased efficiency and improved business capabilities

Our strong book of business and healthy pipeline of opportunities supports another year of double-digit cloud growth in FY25



## Progress in Strategic Domains - Monetization of Next Generation Networks



Monetize the future market potential of next-generation networks

	Selected projects	Business value
<b>T</b> Mobile	<b>Real time monetization solution</b> , new pillar part of multi-year digital transformation program	Enables customers the freedom to define their buying experience while delivering complete business flexibility on a single all-inclusive platform
SFR	Transformation of mobile and fixed-line B2C billing systems	Unlocks significant savings and additional monetization potential and enabling enhanced customer experience



### Progress in Strategic Domains – Digital Modernization



Digitally transform the customer experience for consumer and B2B

### Strong traction in our SaaS next-gen platforms



Amdocs' cloud-native 'telco in a box' SaaS platform

Enables quick launch of new digital brands and services



VVNe<sup>PL</sup> Poland

winity

Brazil

melon: South Africa Adding to the growing list of customers









SaaS-based Bill Experience

Enables streamline billing experience and enhances customer satisfaction



Convera Global leader in commercial Adding to the growing list of customers including tier 1 customer in North America



nformation Security Level 0 - Public, © 2024 - Proprietary & Confidential Information of Amdoc

### **Progress in Strategic Domains - Network Automation**



# Network automation

Deliver dynamic connected experiences by streamlining and automating complex network ecosystems

#### Selected project

#### **Business value**

Leading US provider of fiber optic internet services

**Next-generation fiber rollout** 

Accelerate sales, enhance agility, and realize new monetization opportunities

#### Introduced Next-Generation Fiber Offering to Accelerate and streamline fiber deployment

- 30% faster deployments times for fiber rollouts
- 10%+ reduction of cabling and trenching
- Significant reduction in network management costs

#### Best-in-class, award-winning offerings



Network Technology Vendor of the Year (2024 NaaS Excellence Awards)



FutureNet Asia 2024 Orchestration Award (2<sup>nd</sup> consecutive year)

13

Information Security Level 0 – Public. © 2024 – Proprietary & Confidential Information of Amdo



### Progress in strategic domains – GenAl

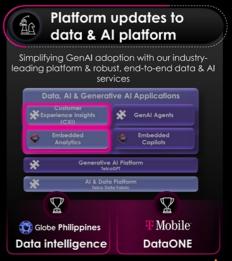


### Generative Al Strategy Acceleration

An industry leader in helping service providers unlock the transformative potential of Gen Al







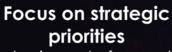
14

Information Security Level 0 - Public. @ 2024 - Proprietary & Confidential Information of Amdoc

\* referenced last quarter as a leading global operator



### Sharpening Focus on Strategic Priorities in FY25



phasing out of several low-margin, non-core business activities



Reinforce level of business visibility

(e

**Increase share** of highly recurring long-term **managed services agreements** 



Sharpen our focus on higher-margin strategic priorities like cloud, next-gen monetization platforms and Gen Al



### **FY25 Outlook**

A

C

Revenue(1,2)

Non-GAAP

EBIT (3)

1%-4.5%

YoY growth

% margin

Adjusting for the phase out of several lowmargin, non-core business activities

Double-digit cloud revenue growth in FY25

21.1% - 21.7%

Expect to deliver accelerated YoY

**profitability improvement**, leveraging our platform, technology and

В

Non-GAAP EPS<sup>(3)</sup>

Free cash

flow

>90% earning-to-cash flow conversion

Expect to return majority of free cash flow to shareholders in year ahead

D

6.5%-10.5%

YoY growth

Positions us to deliver **double-digit** expected total shareholder returns<sup>(3)</sup> in fiscal 2025

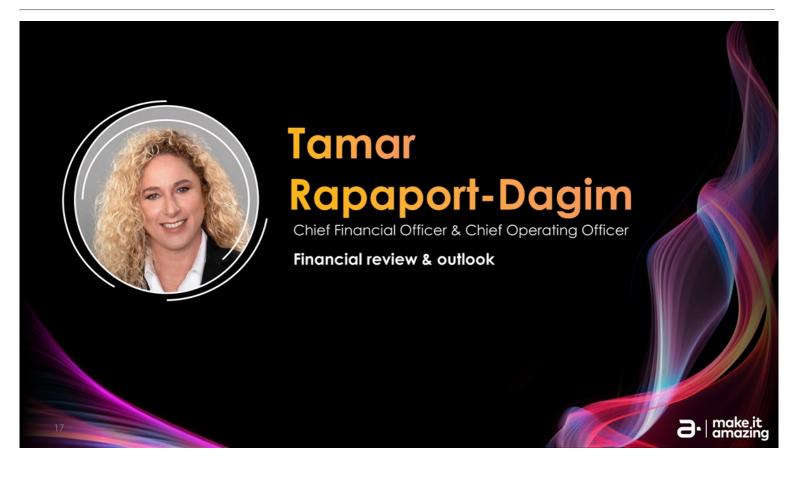
We are positioned to deliver **double-digit expected total shareholder returns**<sup>(4)</sup> for the **5**<sup>th</sup> straight year in FY 2025

1. Constant currency. Assumes exchange rates in the current period were unchanged from the prior period

IP-based innovation

- For comparison purposes, pro forma adjusts fiscal 2024 revenue by approximately \$600 million to reflect the
  end of certain low margin, non-core business activities which substantially already ceased in the first quarter
  of fiscal 2025 and are not included in the full year fiscal 2025 revenue outlook
- 6 Information Security Level 0 Public, © 2024 Proprietary & Confidential Information of Amdocs
- 3. Non-GAAP. See reconciliation tables in appendix
- 4. Expected total shareholder return assumes Non-GAAP EPS growth plus dividend yield (based on fiscal year end closing share price); FY20255: assumed midpoint of pro forma non-GAAP EPS outlook, and dividend yield based on proposed new quarterly rate of \$0.527 as of share price on 11/11/24





## Q4 FY2024 **Financial Highlights**

- \* Record revenue, +1.7% YoY as reported and +2.1% YoY constant currency(1)
- Record revenue in North America, up +0.8% QoQ and +0.2% YoY
- ★\* Europe up ~5% YoY and QoQ, as new project activity ramps-up
- Rest of World up ~5% YoY
- \* Highest operating profitability in years, reflecting operational excellence and cumulative benefits of automation, Al, Gen AI, and other sophisticated tools
  - Constant currency. Assumes exchange rates in the current period were unchanged from the prior period
     Non-GAAP. See reconciliation tables in appendix

#### Q4 2024 Results

#### **Q4** Revenue

#### \$1,264 million

+1.7% YoY, +2.1% constant currency(1) Slightly above guidance midpoint (\$1,240M - \$1,280M)

Q4 Non-GAAP<sup>(2)</sup> Operating Margin 18.7%, +90bps YoY +10 bps QoQ

#### **Q4 GAAP Diluted EPS**

**\$0.76** including a restructuring charge of 64 cents, without which EPS was at the higher end of guidance (\$1.34 - \$1.42)

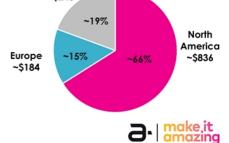
#### Q4 Non-GAAP(2) Diluted EPS

\$1.70 at guidance midpoint (\$1.67 - \$1.73)



#### Q4 2024 Revenue by Region \$ Millions





## Full Year Fiscal 2024 **Highlights**

- \* Record revenue of \$5B, +2.4% YoY as reported and +2.7% YoY constant currency(1)
- \* Achieved accelerated profitability improvement target: non-GAAP(2) operating margin 18.4%, +60 bps YoY in FY2024
- \* Record non-GAAP(2) diluted EPS: \$6.44, +9.0% YoY
  - Constant currency. Assumes exchange rates in the current period were unchanged from the prior period
     Non-GAAP. See reconciliation tables in appendix

Strong double-digit growth in Cloud, equating to roughly 25% of total revenue

Year-over-year growth and record revenue across all operating regions:

- North America: +0.6% YoY
- Europe: +3.3% YoY
- Rest of World: +8.6% YoY

2 of top 10 customers are new logos added in last 10 years, highlighting ongoing business diversification and international market traction

Number of countries with over \$40M annual revenue has almost doubled in the last decade



Y/Y% growth constant currency<sup>(2)</sup>

FY2021 & FY2022 are pro forma<sup>(1)</sup> constant currency<sup>(2)</sup>









Managed Services

~\$2.9B

~58% of total revenue in FY 2024



managed services contract renewals

### Managed Services Revenue: Fiscal Year

\$ Billions

Managed services arrangements support business model resiliency with highly recurring revenue streams, multi-year engagements and high renewal rates, and may also include large-scale digital transformation projects



vodafone 🔿

Migration to Azure under an extended 5-year agreement, delivering faster, high-quality, next-gen services, enhancing efficiency, and reducing costs



Expanded relationship to modernize and migrate core systems to the cloud, enabling greater cost control, increased efficiency and improved capabilities



Extended managed services agreement for billing platform through 2032, enhancing operational efficiency and delivering more streamlined services



Signed an expanded multi-year engagement



58% of FY 2024

## **Balance Sheet** & Cash Flow

- \* FY 2024 free cash flow(1) of \$694 million before ~\$75 million of restructuring payments
- \* FY 2024 reported free cash flow(1) of \$619 million including restructuring payments
- \* Ample liquidity to support ongoing business needs while retaining the capacity to fund future strategic growth investments
  - Non-GAAP. See reconciliation tables in appendix \$650M senior note, maturing June 2030

#### DSO's

### 74 days

+5 days YoY and unchanged QoQ DSO's may fluctuate from quarter to quarter

The sequential quarter change in unbilled receivables net of deferred revenue was \$49 million in Q4, aggregating the shortterm and long-term balances

The net difference between unbilled receivables and deferred revenue fluctuates from quarter to quarter, in line with normal business activities as well as progress on significant multi-year transformation programs we are currently running in North America.

#### Liquidity: Cash + Credit Facility


#### \$1.0 billion

Ample liquidity including available \$500M revolving credit facility

Baa1 Moody's **BBB** S&P

Committed to maintaining our Investment grade credit rating

#### FY 2024 Free cash flow<sup>(1)</sup> bridge



### Cash, Credit Facility & Debt Position

\$ Millions, as of September 30, 2024





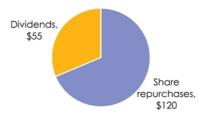
### **Disciplined Capital** Allocation

- \* Expects FY 2025 free cash flow(1) (FCF) of between \$710-\$730M before restructuring payments, equating to >90% cash conversion
- \* 6.8% free cash flow yield(2)
- Expects to return the majority of free cash flow to shareholders in FY2025

- Non-GAAP. See appendix tables for reconciliation of FCF Yield = expected reported free cash flow of \$720M, the mid point of FY2025 guidance, as a percentage of Amdocs' market capitalization as of 11/12/2024 FCF in FY2000, FY2021 and FY2022 is presented on a normalized basis, which mainly excludes net capital expenditures related to the new campus development; normalized FCF disclosure is not applicable as of FY2023 onward Refer to https://investors.amdocs.com/ and earnings reports issued on 11/2/2021 and 11/8/2022 for reconciliation of normalized FCF in FY2020, FY2021 and FY2022 FY2023 excludes \$20M non-recurring restructuring payments FY2024 excludes \$75M non-recurring restructuring payments FY2025 assumes midpoint of \$710-\$730M guidance range, before non-recurring restructuring payments

#### Q4 2024 Cash Returned to Shareholders

\$ Millions



#### **Dividend Growth**

Board authorized new quarterly dividend

52.7 cents, +10%

12th consecutive annual dividend increase

New payment subject to shareholder approval at Amdocs annual meeting in January 2025, with first payment anticipated in April 2025

~\$0.5B of aggregate share repurchase authorization available as of September 30, 2024





### **Sharpening Focus on Strategic Priorities in FY25**

Activities we are phasing out:

### Certain low-margin software and hardware partner activities

- Phase out of some on-premise software and hardware infrastructure
- ✓ Other legacy-type activities
- More focus on cloud-related infrastructure, and Gen Al partner infrastructure

#### **Vubiquity on demand business**

Decreasing demand for transactional video

Non-core subscription services



### Expect substantially improved profitability in FY25





## Leading Indicators & Business Model Visibility

- † 12-month backlog +2.5% YoY and +\$30M QoQ on a pro forma<sup>(1)</sup> basis as of September 30, 2024,
- 12-month backlog represents ~90% of expected FY 2025 revenue, higher than historical average of ~80%
- Pro forma excludes financial impact of phasing out certain business activities in the current fiscal year period and comparable fiscal year period

24 Information Security Level 2 – Sensitive. © 2024 – Proprieta Confidential Information of Amdocs

\$4.06B
Up 2.5% YoY on a proforma basis(1)

#### 12-month backlog includes:

- Anticipated revenue related to contracts
- Estimated revenue from managed services contracts
- Letters of intent
- Maintenance
- Estimated ongoing support activities

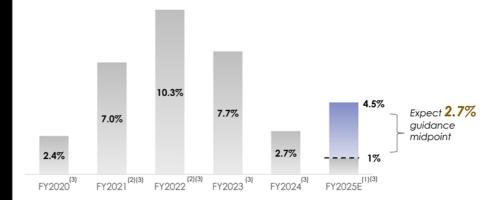


## FY2025 Revenue **Growth Outlook**

- Pro forma<sup>(1)</sup> revenue adjustment for phasing out certain business activities is estimated at roughly \$600 million, taking FY 2024 as the baseline
- ★ Expects FY2025 revenue growth of 1%-4.5% YoY on a pro forma(1) constant currency<sup>(3)</sup> basis, including some nonorganic contribution
- \* Cloud positioned for another year of double-digit growth in FY2025E
- For comparison purposes, pro forma adjusts fiscal 2024 revenue by approximately \$600 million to reflect the end of certain low margin, non-core business activities which substantially already ceased in the first quarter of fiscal 2025 and are not included in the full year fiscal 2025 revenue
- outlook
  Pro form a metrics exclude the financial impact of OpenMarket (which was divested on December 31, 2020) from fiscal year 2021.
  Constant currency, Assumes exchange rates in the current period were unchanged from the prior period

#### Revenue Growth

YoY% Growth Constant Currency(3)



"Overall, we expect revenue growth of between 1% and 4.5% on a pro forma, constant currency basis in fiscal 2025, which does not include revenue from the activities we are phasing out. The forecast growth rate midpoint is similar to the prior fiscal year, includes some inorganic contribution, and incorporates another year of double-digit growth in cloud"

- Tamar Rapaport Dagim, Q4 FY 2024 Earnings Call, November 12, 2024

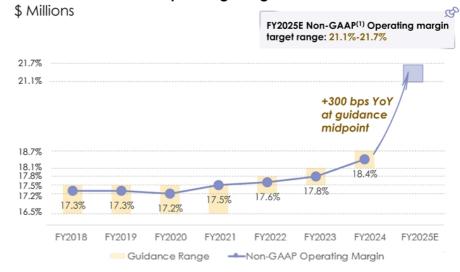


## Enhanced Profitability Improvement

- FY2025 non-GAAP<sup>(1)</sup> operating margin in new and improved target range of 21.1%-21.7%, up 300 bps YoY at midpoint
- Operational excellence, automation and gradual implementation of Gen AI, will support ongoing margin expansion of about 60-70 bps in FY 2025, assuming the midpoint of guidance
- Phase out of certain business activities expected to drive roughly 230 bps of improvement
  - Non-GAAP. See reconciliation tables in appendix
     Refer to https://investors.amdocs.com/ and earnings reports issued on 11/8/2018, 11/12/19, 11/10/20, 11/2/2021, 11/8/2022, 11/7/2023 and 11/12/2024 for reconciliation of non-GAAP operating margin in FY2018, FY2019, FY2020, FY2021, FY2022, FY2023 and FY2024

Information Security Level 2 – Sensitive, © 2024 – Proprietary & Confidential Information of Amdocs

Annual Non-GAAP(1) Operating Margin: FY2018 - FY2025E(2)



"Assuming the midpoint of our new fiscal 2025 guidance, we believe our focus on operational excellence, automation and the gradual implementation of Gen AI, will support ongoing margin expansion of about 60 to 70 basis points, similar to the size of margin improvement we generated in fiscal 2024. The rest of the margin expansion in fiscal 2025 will result from the phasing out of non-core, low-margin business activities"

- Tamar Rapaport Dagim, Q4 FY 2024 Earnings Call, November 12, 2024



### Targeting double-digit expected total shareholder returns<sup>(3)</sup> for the 5th year running in FY2025E

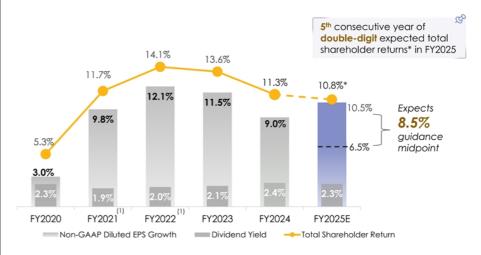
Expects non-GAAP<sup>(2)</sup> EPS growth of 6.5%-10.5% in FY2025E

- Pro forma metrics exclude the financial impact of OpenMarket (which was divested on December 31, 2020) from fiscal year 2021.
- 2. Non-GAAP. See reconciliation tables in appendix
- Expected total shareholder return assumes Non-GAAP EP\$ growth plus dividend yield (based on fiscal year end closing share price); FY2025E assumed 8.5% midpoint of non-GAAP EP\$ outlook, and dividend yield based on quarterly rate of \$0.527 as of share price on 11/12/24
- Refer to https://investors.amdocs.com/ and earnings reports issued on 11/10/2020, 11/2/2021, 11/8/2022, 11/7/2023 and 11/12/2024 for non-GAAP reconciliation in FY2019, FY2020, FY2021, FY2022, FY2023 and FY2024

Information Security Level 2 – Sensitive, © 2024 – Proprietary 8 Confidential Information of Amdocs

### Total Shareholder Return(3)(4)

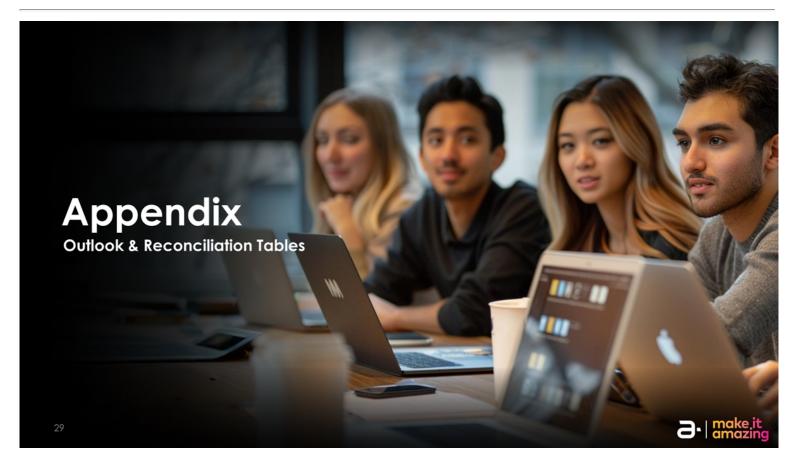
Non-GAAP<sup>(2)</sup> Diluted EPS Growth YoY % + Dividend Yield FY21 and FY22 non-GAAP EPS growth is presented pro forma<sup>(1)</sup>



\*Non-GAAP<sup>(2)</sup> EPS growth of 8.5%, plus ~2.3% dividend yield







## Q1 & FY2025 Outlook

Positioned to deliver doubledigit expected total shareholder returns for the fifth year running

- Non-GAAP. See reconciliation tables in appendix. Free cash flow outlook is before expected restructuring payments
- For comparison purposes, pro forma adjusts fiscal 2024 revenue by approximately \$400 million to reflect the end of certain low margin, non-core business activities which substantially already ceased in the first quarter of fiscal 2025 and are not included in the full year fiscal 2025 revenue outlook
- 3. Constant currency. Assumes exchange rates in the current period were unchanged from the prior period

Confidential Information of Amdocs

#### Q1 Fiscal 2025 Outlook

Revenue	\$1,095 - \$1,135 million
GAAP EPS	\$1.20 - \$1.29
Non-GAAP(1) EPS	\$1.61 - \$1.67
Share Count	114 million
Effective Tax Rate	Above high-end of annual target range of 15.0% - 17.0%

#### Full Year Fiscal 2025 Outlook

Revenue growth As reported	(10.9)% - (7.7%)%
Revenue growth Pro forma <sup>(2)</sup> Constant currency <sup>(3)</sup>	1% - 4.5%
GAAP EPS growth	25.0% - 33.0%
Non-GAAP <sup>(1)</sup> EPS growth	6.5% - 10.5%
Operating Margin Non-GAAP <sup>(1)</sup>	21.1% - 21.7%
Effective Tax Rate Non-GAAP <sup>(1)</sup>	15.0% - 17.0%
Free cash flow <sup>(1)</sup>	\$710-\$730 million



## Reconciliation Tables

(a) The amounts under "Purchase of property and equipment, net" include immaterial proceeds from sale of property and equipment for the fiscal years ended September 30, 2024 and 2023, respectively.

#### AMDOCS LIMITED Selected Financial Metrics (In thousands, except per share data)

	September 30,					September 30,						
		2024		2023		24 2023			_	2023		
Revenue	S	1,263,882	S	1,242,564	\$	5,004,989	S	4,887,550				
Non-GAAP operating income		236,223		221,105		923,288		868,602				
Non-GAAP net income		195,668		169,009		750,928		714,454				
Non-GAAP net income attributable to Amdocs Limited		194,933		168,354		747,804		712,201				
Non-GAAP diluted earnings per share	S	1.70	S	1.42	S	6.44	S	5.91				
Diluted weighted average number of shares outstanding		114.378		118,884		116.145		120.519				

### Free Cash Flows (In thousands)

		Three mor Septem			Fiscal ye Septem			
		2024	_	2023		2024	_	2023
Net Cash Provided by Operating Activities	S	217,922	S	272,371	S	724,428	S	822,630
Purchases of property and equipment, net (a)		(25,812)		(26,557)		(105,495)		(124,362)
Free Cash Flow	S	192,110	S	245,814	S	618,933	S	698,268
rice Cash riow	3	192,110	0	243,014	3	010,733	3	090



# Reconciliation Tables

## AMDOCS LIMITED Reconciliation of Selected Financial Metrics from GAAP to Non-GAAP (In thousands)

	Three Months Ended September 30, 2024										
	GAAP	Amortization of purchased intangible assets and other	Equity based compensation expense	Restructuring charges	Other	Tax effect	Non-GAAP				
Operating expenses:											
Cost of revenue	824,888	\$ -	\$ (13,283)	· S	\$ -	\$ -	\$ 811,605				
Research and development	90,069		(2,355)	)			87,714				
Selling, general and administrative	138,705		(10,365)	)			128,340				
Amortization of purchased intangible assets and other	14,333	(14,333)	)								
Restructuring charges	83,213	(* 1,000)		(83,213)							
Total operating expenses	1,151,208	(14,333)	(26,003)				1,027,659				
Operating income	112,674	14,333	26,003	83,213			236,223				
Interest and other expense, net	(9,237)	)			2,549		(6,688)				
Income taxes	16,261					17,606	33,867				
Net income	87,176	14,333	26,003	83,213	2,549	(17,606)	195,668				
Net income attributable to noncontrolling interests	735						735				
Net income attributable to Amdocs Limited	86,441	\$ 14,333	\$ 26,003	\$ 83,213	\$ 2,549	\$ (17,606)	\$ 194,933				

Three M	onths End	led Septen	nber 30.	2023
---------	-----------	------------	----------	------

	_	GAAP	of	mortization f purchased intangible assets and other			a	Thanges in certain cquisitions related liabilities measured at fair value	•	estructuring charges		Other		Tax effect		Non- GAAP
Operating expenses:																
Cost of revenue	s	803,600	\$	-	\$			4,579	\$	-	\$	-	\$	- 1	s	795,778
Research and development		97,693				(2,285)										95,408
Selling, general and administrative		140,380				(10,107)										130,273
Amortization of purchased intangible																
assets and other		15,601		(15,601)	)											
Restructuring charges		46,365								(46,365)						
Total operating expenses		103,639	Ξ	(15,601)	)_	(24,793)		4,579	Ξ	(46,365)	Ξ		Ξ		1	021,459
Operating income		138,925		15,601		24,793		(4,579)	Г	46,365		-		-		221,105
Interest and other expense, net		(5,307)	)									398				(4,909)
Income taxes		30,952												16,235		47,187
Net income		102,666		15,601	Ξ	24,793	Ξ	(4,579)		46,365	Ξ	398	Ξ	(16,235)		169,009
Net income attributable to noncontrolling interests		655														655
Net income attributable to Amdocs Limited	s	102,011	s	15,601	s	24,793	s	(4,579	s	46,365	s	398	5	(16,235):	s	168,354



Information Security Level 2 - Sensitive, © 2024 - Proprietary 8

# Reconciliation Tables

### AMDOCS LIMITED Reconciliation of Selected Financial Metrics from GAAP to Non-GAAP (In thousands)

			Fiscal	rear ended Se	ptember 30,2024			
	GAAP	Amortization of purchased intangible assets and other	Equity based compensation expense	Changes in certain acquisitions related liabilities measured at fair value	Restructuring charges	Other	Tax effect	Non- GAAP
Operating expenses:								
Cost of revenue	\$3,249,598	s -	\$ (53,409)		\$ -:	s -	s -	\$3,199,189
Research and development	360,798		(8,644					352,154
Selling, general and administrative	572,845		(42,487	)				530,358
Amortization of purchased intangible								
assets and other	62,052	(62,052	)					
Restructuring charges	131,088				(131,088)			
Total operating expenses	4,376,381	(62,052	(104,540	3,000	(131,088)			4,081,701
Operating income	628,608	62,052	104,540	(3,000	131,088			923,288
Interest and other expense, net	(37,537)					8,087		(29,450
Income taxes	94,750						48,160	142,910
Net income	496,321	62,052	104,540	(3,000	131,088	8,087	(48,160)	750,928
Net income attributable to								
noncontrolling interests	3,124							3,124
Net income attributable to Amdocs								
Limited	\$ 493,197	\$ 62,052	\$ 104,540	\$ (3,000)	\$ 131,088	\$ 8,087	\$ (48,160)	\$ 747,804

				Fiscal year en	ded Septem	ber 30,2023				
	GAAP	Amortizat of purcha intangib assets an other	sed le	Equity based compensation expense	Changes in certain acquisitions related liabilities measured at fair value	Restructuring charges	Other		Tax effect	Non- GAAP
Operating expenses:	63.160.041			(42.000)						#2 +20 ++#
Cost of revenue	\$3,159,941	5	- :			\$ -	2	- S		\$3,120,115
Research and development	374,855			(7,509)						367,346
Selling, general and administrative	570,707			(39,220)						531,487
Amortization of purchased intangible										
assets and other	57,156	(57,	156)							-
Restructuring charges	70,901					(70,901)				
Total operating expenses	4,233,560	(57,	156)	(89,698)	3,143	(70,901)			-	4,018,948
Operating income	653,990	57.	156	89,698	(3,143	70,901			-	868,602
Interest and other expense, net	(17,629)	)					90	6		(16,723)
Income taxes	93,399								44,026	137,425
Net income	542,962	57.	156	89,698	(3,143	70,901	90	6	(44,026)	714,454
Net income attributable to noncontrolling interests	2,253									2,253
Net income attributable to Amdocs Limited	\$ 540,709	\$ 57.	156	\$ 89.698	\$ (3.143	\$ 70,901	<b>\$</b> 90	6 S	(44.026)	\$ 712,201



